



AN OVERVIEW OF THE TELECOM MARKET IN THE REPUBLIC OF SERBIA IN 2013

Milan Janković, Ph.D.EE Director

Belgrade, April 2014

www.ratel.rs



Serbia Overview

- Population: 7.18 million inhabitants (excluding Kosovo and Metohija)
- Total area: 88,502 km²
- GDP for year 2013: *ca. RSD 3,618 bn*.

(ca. RSD 3,348 bn. in 2012)

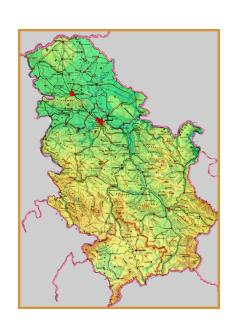
 Average monthly net salary in December 2013: RSD 50,820 (ca. € 449)

(ca. €415 in 2012)

• Total income in telecommunication market in year 2013: *ca.* € 1.55 *bn.*

 $(ca. \in 1.54 \ bn \ 2012)$

- Share in GDP: 4.85 in 2013 (5.52% in 2012)
- Average EUR exchange rate: RSD 113.136 in 2013 (RSD 113.042 in 2012)



www.ratel.rs



SERBIA TELECOM MARKET OVERVIEW












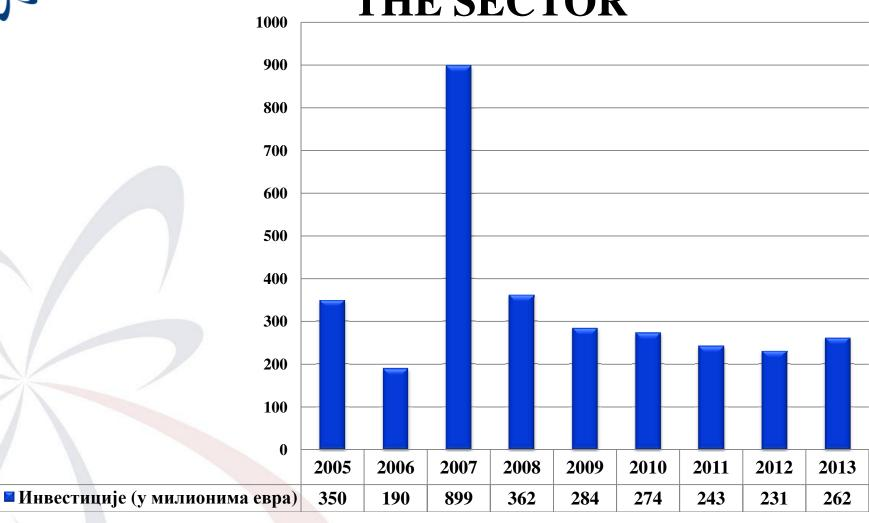








INVESTMENTS IN THE SECTOR

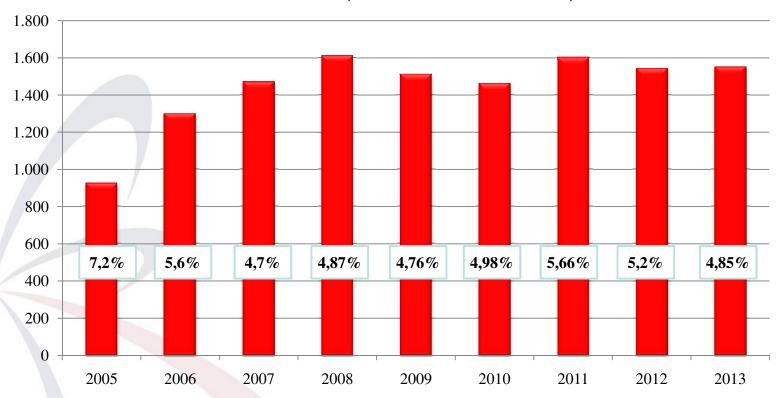


Source: RATEL



SECTOR REVENUES

Revenues (millions of EUR)



- GDP share of the telecom sector

Source: RATEL



Fixed Telephone Networks



















	2009	2010	2011	2012	2013
Number of subscribers	3,105,700	3,110,339	3,030,432	2,990,073	3,031,779
Penetration (%)	41.42	41.48	42.56	41.29	42.22
Digitization rate (%)	96.95	97.85	98.54	99.14	99.69
Revenues from telephone services (EUR million)	360.07	421.00	446.00	373.00	325.00
Investments (EUR million)	98.64	75.29	56.71	51.55	62.78



Mobile Networks







	2009	2010	2011	2012	2013
Number of subscribers	9,912,339	9,915,348	10,182,023	9,137,890*	9,198,717*
Penetration (%)	132.20	132.24	142.99	126.19	128.09
Number of postpaid subscribers	2,609,526	2,983,153	3,358,912	3,730,824	4,140,250
Number of prepaid subscribers	7,302,813	6,932,195	6,823,111	5,407,066	5,058,467
Number of 3G network subscribers	862,935	1,291,887	2,550,038	3,662,919	4,218,790
Revenues (EUR million)	826.74	769.15	846.74	850	877.74
Investments (EUR million)	148.68	132.99	138.67	112.26	111.64

^{*} The number includes postpaid and prepaid users active in the last three months

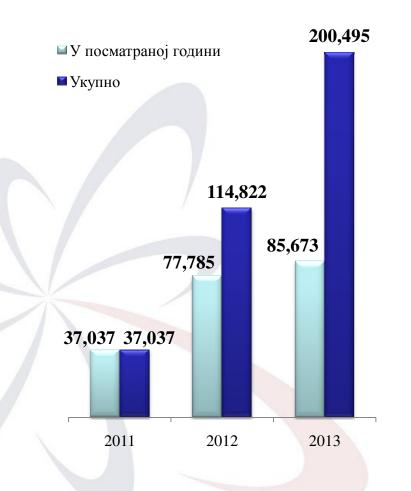


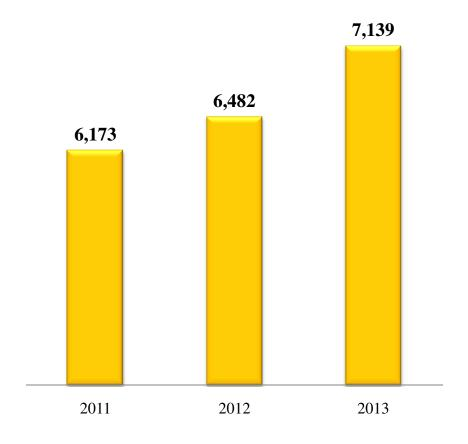


Mobile Number Portability (MNP)

Ported numbers per year

Monthly Average







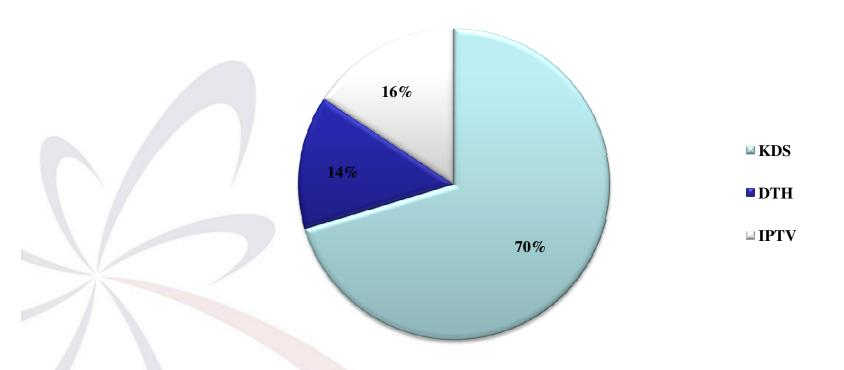
Media Content Distribution

	2009	2010	2011	2012	2013
Number of subscribers	1,080,900	1,247,192	1,331,279	1,442,188	1,552,514
Penetration (%)	14.42	16.63	18.7	19.92	21.62
Number of cable operators	78	80	82	94	92
Revenues from cable distribution services (EUR million)	72.37	86.01	96.4	109.19	116,81





Content Distribution Subscribers per Technology



Source: RATEL (Annual reports submitted by operators on 31 December, 2013)

10



Internet (1)

	2009	2010	2011	2012	2013
Number of subscribers (3G subscribers included)	1,806,344	2,407,390	3,828,721	5,038,924	5,691,645
Penetration (%)	22.75	32.11	52.92	69.59	79.25
Number of ISPs	199	192	232	222	221
Revenues from Internet services (EUR million)	117.56	130.66	145.93	160.06	171.87



Internet (2)

Number of subscribers by access technology	2009	2010	2011	2012	2013
Dial-up	252,195	120,670	60,694	20,440	10,640
ADSL	351,252	536,796	623,611	659,878	693,645
Cable modem	187,923	260,474	285,413	331,281	375,328
Wireless access	45,864	58,305	53,754	62,013	79,878
Mobile (3G) broadband access	100,628	131,475	249,542	291,588	288,580
Total number of 3G subscribers	862,935	1,291,887	2,550,038	3,662,919	4,218,790
Other (direct access, Ethernet LAN, FTTx,)	5,547	7,783	5,669	10,805	24,784
TOTAL	1,806,344	2,407,390	3,828,721	5,038,924	5,691,645
Total number of broadband service subscribers	1,453,521	2,155,245	3,518,485	4,726,896	5,392,425
Penetration (%)	19.39	28.7	49.41	65.28	75.08

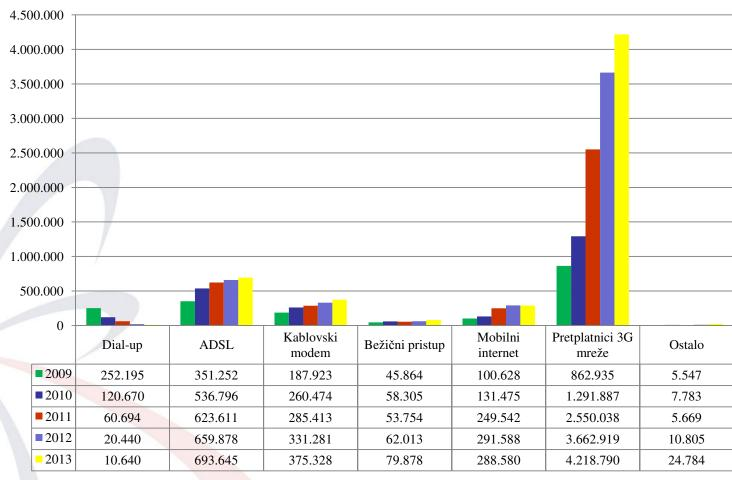


BROADBAND ACCESS (2)

Number of subscribers by access technology	2011	2012	2013
ADSL	623.611	659.878	693.645
FTTx	2.096	7.784	11.524



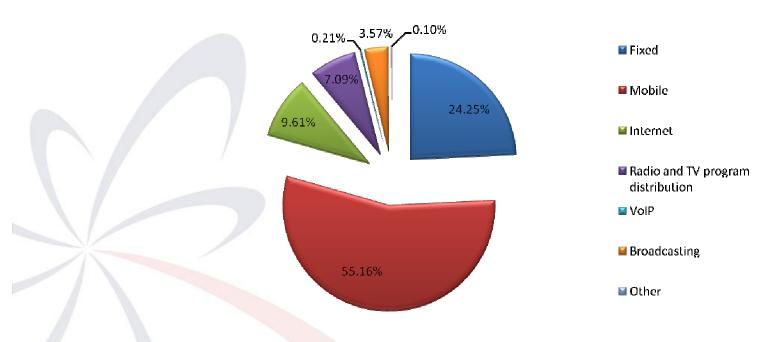
Internet (3)





ALLOCATION OF REVENUES IN 2012

Total revenues amounted to ca. €1.54 bn.



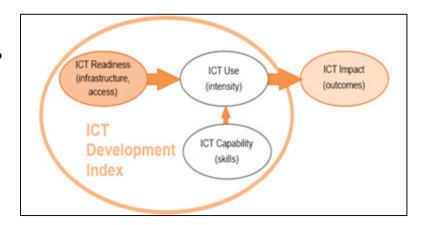
Source: RATEL (Annual reports submitted by operators on 31 December, 2012)



REPUBLIC OF Serbia ICT DEVELOPMENT INDEX-IDI

This Index combines 11 indicators divided into three sub-indices:

- ICT infrastructure and access
- ICT use (primarily by individuals, but also households and undertakings) and the intensity of use
- ICT skills (or human capacity necessary for the effective use of ICTs)



Year	IDI Index value for Serbia	Rank (total of 159 countries)
2008	4.23	53
2010	5.11	50
2011	5.47	48
2012	5.62	40 - 50

Source: RATEL





BROADBAND ACCESS (1)

- Mobile broadband penetration ITU ranked the Republic of Serbia 30th (listing 173 member countries)
- Fixed broadband penetration ITU ranked the Republic of Serbia 57th (listing 173 member countries)



RATEL LOCAL LOOP UNBUNDLING

point 13.4, question 2

- In determining the price for access to telecommunications infrastructure, a one-off fee for the unbundled access to the local loop (full or shared access) and a monthly fee for the unbundled access to the local loop (full or shared) was determined by the benchmarking method by comparing the data obtained from the countries in the region.
- Prices for the unbundled access to the local loop are the following:
 - a one-off fee for the unbundled access to the local loop amounts to
 38.20 EUR per access line;
 - a monthly fee for a full unbundled access to the local loop amounts to 6.28 EUR per access line;
 - a monthly fee for the shared unbundled access to the local loop amounts to 2.49 EUR per access line.

www.ratel.rs



TELEKOM SRBIJA - TELENOR DISPUTE





On 24 February 2010, Telenor, a public telecommunications operator, submitted a request for resolving a dispute with Telekom Srbija, an SMP operator, urging RATEL to mediate in resolving the issues related to:

- the price of accessing Telekom Srbija's infrastructure
- conditions pertinent to interconnection.





RESULTS OF MEDIATION

On 4 June 2010, RATEL adopted a Decision stipulating the conditions and prices pertaining to:

- 1. lease of optical fibers,
- 2. lease of telecommunications ducts,
- 3. interconnection, particularly call termination, access points and interconnection lines,
- 4. co-location, and
- 5. unbundled access to the local loop



APPEALS AGAINST THE DECISIONS ADOPTED BY RATEL

- During 2010, Telekom Srbija appealed to the Administrative Court against 8 decisions adopted by RATEL which govern the setting of prices and conditions for interconnection services and access to telecommunications infrastructure and include:
 - 1. Co-location,
 - 2. Unbundled access to the local loop (LLU),
 - 3. Call termination,
 - 4. Access points and interconnection lines,
 - 5. Description of interconnection services (Annex 2 of Interconnection Agreement),
 - 6. Lease of duct capacities,
 - 7. Use of transport capacities,
 - 8. IN services,
 - 9. Access to information systems and databases.
- RATEL has, in a timely manner, submitted the answers to all aforementioned appeals to the Administrative Court and the Administrative Court did not adopt Telekom Srbija's appeals,
- Telenor's appeal which had been announced in the media, was revoked by the operator.



REPORT ON USER COMPLAINTS (1)

point 13.4, question 3

	2008	2009	2010	2011	2012
Total number of complaints	397	385	511	694	869
Total number of resolved complaints	268	225	393	206	318
Number of signal quality complaints	45	26	71	106	101
Number of complaints about service bill amount	40	36	113	180	311
Number of breach of contract complaints	22	27	173	110	154
Number of Internet quality complaints	36	30	88	172	47
Other complaints	254	266	139	275	295



Complaints per service	2008	2009	2010	2011	2012
Fixed telephony	142	101	139	71	44
Mobile telephony	51	95	154	349	631
CATV	134	106	93	83	94
ISP	58	65	88	172	88
Other	12	18	110	65	31



REPORT ON OPERATORS' APPEALS

	2007 – 2012
Total number of appeals	132
Total number of resolved appeals	100
Number of appeals won by the Agency	61
Number of appeals resolved to the benefit of operators	39
Number of appeals in the process of being resolved *	32

^{*} Of the total 32 appeals in the process of being resolved, 5 appeals have been brought before the Supreme Court.





Revenues/Expenditures (1)

point 14, question 2

	2005	2006	2007	2008	2009	2010	2011	2012	2013 (Plan)
Revenues (millions of RSD)	0.455	405	722.7	1,237	1,810	1,917	1,335	1,405	1,254
Expenditure (millions of RSD)	13.5	275	490.1	556	546	668	734	721	968
Surplus (millions of RSD) paid into the Treasuries of RS and AP Vojvodina	(13.1)	115	232.6	681	1,264	1,249	601	684	286



Revenues/Expenditures (2)

point 14, question 3

LAW ON CINEMATOGRAPHY - IV PROMOTION OF THE NATIONAL CINEMATOGRAPHY Article 19

The assets for the promotion of the national cinematography shall be raised from:

- 1) the Treasury of the Republic of Serbia, the Autonomous Province and local governments;
- 2) 1.5% of the total revenue made from the monthly subscription fee for the Serbian Broadcasting Service Radio Television Serbia (RTS), in accordance with the law regulating broadcasting;
- 3) 20% of the revenues made from the fees paid by the broadcasters to the Republic Broadcasting Agency (RRA), in accordance with the law regulating broadcasting, for the right to broadcast programme, provided that this amount does not exceed the difference between the total revenues and expenditures made by the Republic Broadcasting Agency (RRA), no later than 30 June of the current year for the revenues made in the previous year;
- 4) 10% of the revenues made from the fees paid by the public telecommunications operators to the Republic Agency for Electronic Communications (RATEL) for the right to build, possess or exploit a public telecommunications network, and/or the right to provide public telecommunications services, revenues made from the fees for radio frequency usage and assignment, revenues made from the certificate issuance, and revenues made from the costs of technical inspection and other costs of permit issuance, paid no later than 30 June of the current year for the revenues made in the previous year;
- 5) contributions, donations, gifts and aid from national and foreign legal and natural entities;
- 6) and other sources, in accordance with the law.



Revenues/Expenditures (3)

point 14, question 3

- Law amending the Law on Budgetary System (adopted)
- Law Setting a Salary Cap in the Public Sector (adopted)
- Law on the Fees for Using Public Resources (pending adoption)



Future work

The Republic of Serbia has signed:

- Declaration on Principles and Plan of Action, World Summit on the Information Society (WSIS), Geneva 2003 Tunis 2005,
- Stability Pact Electronic South Eastern Europe Initiative, Based on that, the Government of the Republic of Serbia adopted:
- The National Strategy for Economic Development of the Republic of Serbia 2006-2012,
- The Strategy for the Development of the Information Society in the Republic of Serbia till 2020, (new Action Plan has been adopted),
- Strategy for the Development of Electronic Communications in the Republic of Serbia from 2010 to 2020 (new Action Plan has been adopted for period 2013-2014),

RATEL's responsibilities are defined.





Thank you

Republic Agency for Electronic Communications

Višnjićeva 8

11 000 Belgrade

Republic of Serbia

Phone: +381 11 3229 970

Fax: +381 11 3232 537



www.ratel.rs

milan.jankovic@ratel.rs